



NOTES

General

This drawing is to be read in conjuction with engineers' drawings.

All dimensions are in mm unless otherwise specified.

Drawings are not to be scaled. Only figured dimensions to to be used. The contractor must check & verify all the dimensions before commencement of the work.

Construction

All slabs at ground level to be layed over 1000

gauge
polythene sheeting on 50mm thick murram
blinding,on well compacted hardcore.
All soils under slabs & around external foundation
to be poised for the termites control.

Structural

All black cotton soil to be removed from below all building & paved surfaces.

All paved surfaces to be clear of black cotton soil to a distance of 500m outside the edge of the

For all R.C works, refer to SE's details. Foundation depths to be determined on site to the

SE approval. All walls less than 200mm thick to be reinforced

with hoop iron at every alternate course. All adjacent R.C work and masonry walls to be tied with strap irons at every course.

Mechanical

All plumbing & drainage work to comply with P.H specifications.

specifications.

All surface ducts to be accessible from all floors.

S.V.P denotes soil vent pipe and to be provided at the head of the drainage.

Drains passing beneath buildings and driveways to be encased in 150mm concrete sorround.

All underground foul & waste drain pipes shall be of PVC. to comply with BS5255.

All inspection chambers covers and framing shall be cast iron to comply with BS 497 Table 2 Grade

be cast iron to comply with BS.497 Table 2 Grade

The storm water drain pipes to comply with BS. 556. Minimum slope in the drain pipes to be 1%

No chases for pipes will be allowed in the slabs. Sleeves will be allowed with written approval from the SE

No cutting of concrete without express approval of the Architect or SE.

All testing of pipes must be cordinated with electrical engineer & any conflicts must be clarified before works begins. P.V denotes permanent vents.

Electrical

All conduits must be laid before plastering.

Fire fighting
Provide a 1130 litres reserve tank with a booster

pump Dry risers Provide 4x9kg litres water CO2 fire extingusher on every floor.

revision suffix date of revision initials revision details

PROJECT

PROPOSED CONSTRUCTION OF 4 No. CLASSROOMS

WP ITEM No. D106/NB/1801 JOB No.10417C

CLIENT MINISTRY / DEPARTMENT

KAREN TECHNICAL TRAINING INSTITUTE OF THE DEAF.

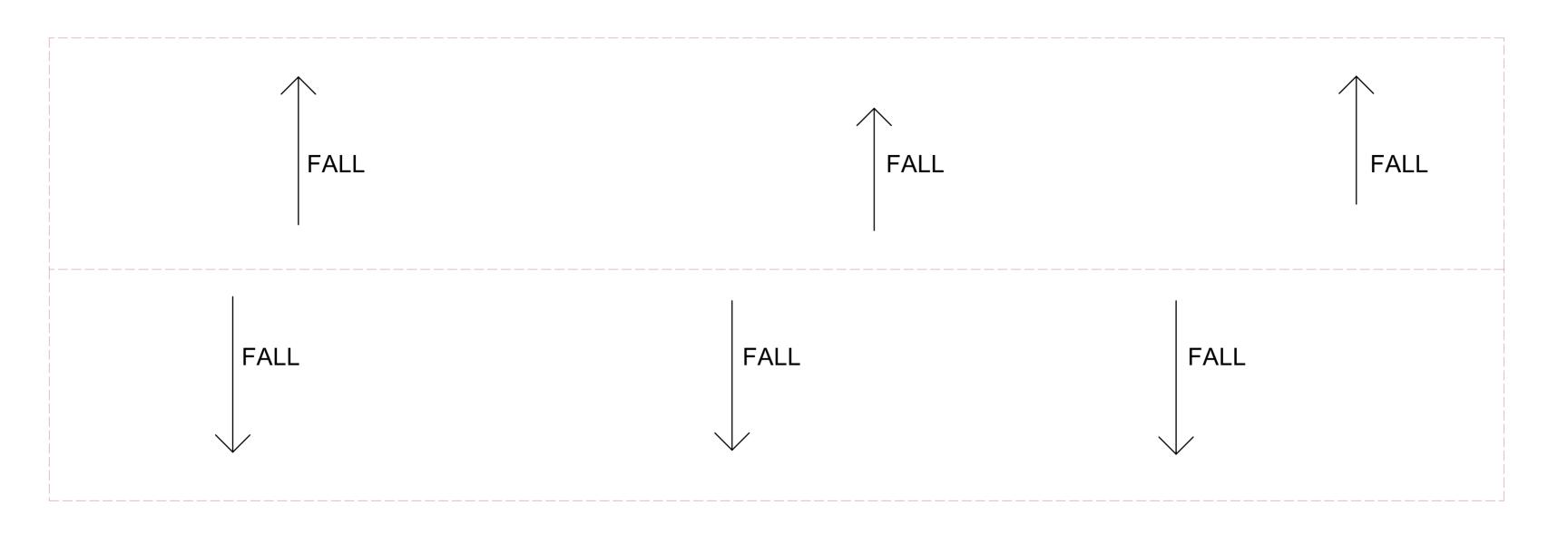
PROJECT JOB NO.		DRG.NO.	DRG.NO.		
COLLE		A	D		
SCALE:	1:100	В	E		
		C	F		

	NAME	SIGNATURE	DATE
DRAWN BY			
PROJECT ARCH	w. o. KUMO		01/03/2020
ASS. T. LEADER			
TEAM LEADER	H.K Niagi		

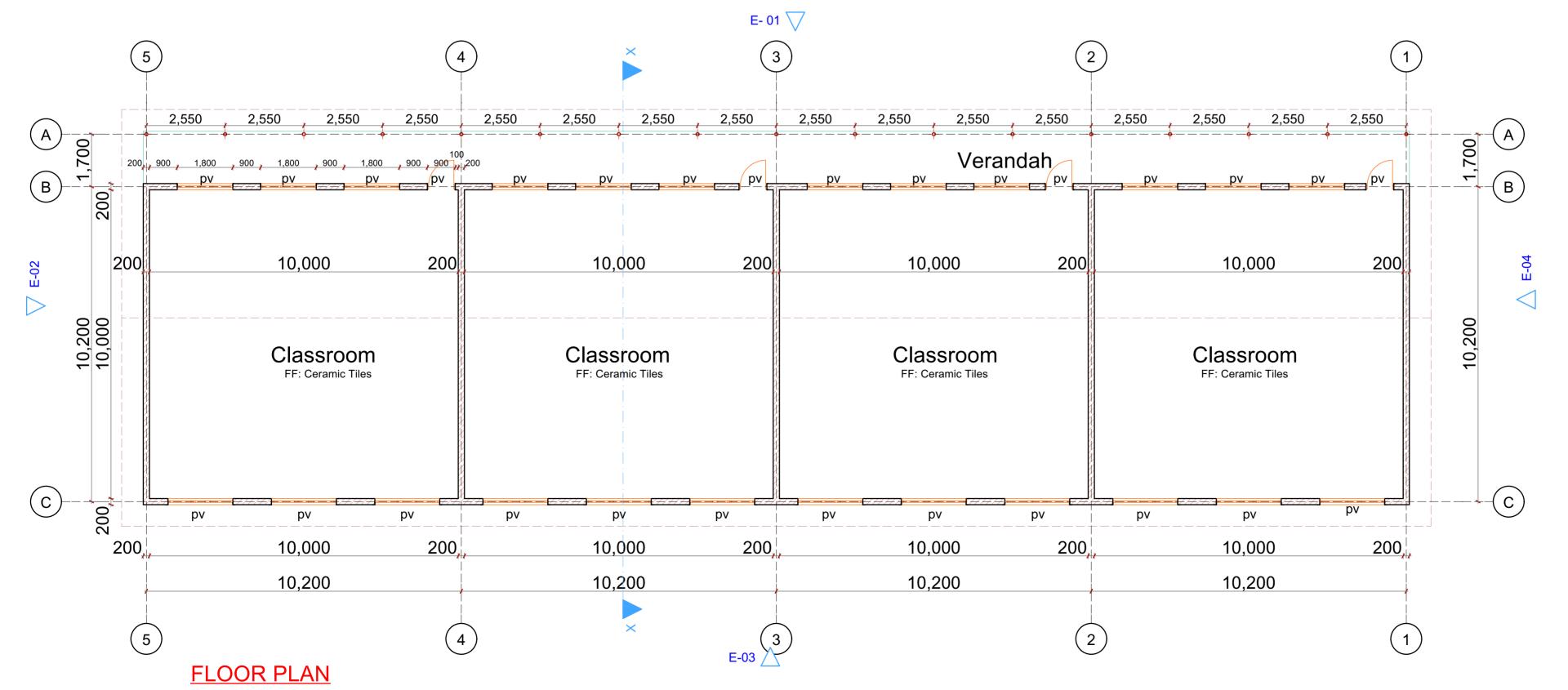
ARCH. S.K. MULI Ag. CHIEF ARCHITECT

MINISTRY OF LAND HOUSING A URBAN DEVELOPMENT





ROOF PLAN



NOTES

General

This drawing is to be read in conjuction with

engineers' drawings.
All dimensions are in mm unless otherwise specified.

Drawings are not to be scaled. Only figured dimensions to to be used. The contractor must check & verify all the dimensions before commencement of the work.

Construction

All slabs at ground level to be layed over 1000 aguae

gauge
polythene sheeting on 50mm thick murram
blinding,on well compacted hardcore.
All soils under slabs & around external foundation

to be poised for the termites control.

Structural

All black cotton soil to be removed from below all building & paved surfaces.

All paved surfaces to be clear of black cotton soil to a distance of 500m outside the edge of the

For all R.C works, refer to SE's details.

Foundation depths to be determined on site to the SE approval.

All walls less than 200mm thick to be reinforced

with hoop iron at every alternate course.
All adjacent R.C work and masonry walls to be tied with strap irons at every course.

Mechanical

All plumbing & drainage work to comply with P.H specifications.
All surface ducts to be accessible from all floors.

S.V.P denotes soil vent pipe and to be provided at the head of the drainage.

Drains passing beneath buildings and driveways to be encased in 150mm concrete sorround.

be encased in 150mm concrete sorround.

All underground foul & waste drain pipes shall be of PVC. to comply with BS5255.

All inspection chambers covers and framing shall be cast iron to comply with BS.497 Table 2 Grade

The storm water drain pipes to comply with BS. 556. Minimum slope in the drain pipes to be 1% No chases for pipes will be allowed in the slabs. Sleeves will be allowed with written approval from

No cutting of concrete without express approval of the Architect or SE.

All testing of pipes must be cordinated with

electrical engineer & any conflicts must be clarified before works begins.

P.V denotes permanent vents.


Electrical

All conduits must be laid before plastering.

Fire fighting

Provide a 1130 litres reserve tank with a booster pump Dry risers Provide 4x9kg litres water CO2 fire extingusher on

every floor.



PROJECT

PROPOSED CONSTRUCTION OF 4 No. CLASSROOMS

TITLE

WP ITEM No. D106/NB/1801 JOB No.10417C

CLIENT MINISTRY / DEPARTMEN

KAREN TECHNICAL TRAINING INSTITUTE OF THE DEAF.

PROJECT JOB NO. DRG,NO.

SCALE:		A R	D	
		С	F	
DATE	CLIENT SIGNATURE			
	NAME	SIGNATURE	DATE	
DRAWN BY				
PROJECT ARCH	w. o. KUMO		01/03/2020	
ASS. T. LEADER				

TEAM LEADER H.K Njagi

Ag. CHIEF ARCHITECT

MINISTRY OF LAND HOUSING A URBAN DEVELOPMENT



